El Paso Independent School District Stanton Elementary School



Board Approval Date: October 17, 2023

Mission Statement

Stanton Stallions are committed to preparing students academically and socially to be college and career ready.

Vision

Stanton Success...

All Standards...

All Students...

Value Statement

Stanton Stallion Creed

We are Stallions!

We are Responsible and Respectful.

We are all equal.

We will treat others the way we would like to be treated.

We will always strive for excellence.

We will succeed.

We will attend college.

We will attend graduate school.

We will pursue our aspirations and contribute to the world.

Table of Contents

Goals	2
Goal 1: WHOLE CHILD DEVELOPMENT Stanton Elementary School fosters learning environments for the whole child to thrive.	2
Goal 2: ACADEMIC EXCELLENCE Stanton Elementary empowers all learners to excel in current and future pursuits.	Ģ
Goal 3: DESTINATION DISTRICT Stanton Elementary solidifies its position as El Paso's destination district.	15
Goal 4: CULTURE OF ACCOUNTABILITY Stanton Elementary cultivates a culture of transparency, care, and service.	17
Goal 5: EQUITY BY DESIGN Stanton Elementary champions a targeted approach to universal access and system equity.	21

Goals

Goal 1: WHOLE CHILD DEVELOPMENT Stanton Elementary School fosters learning environments for the whole child to thrive.

Performance Objective 1: By June 2024, Stanton will create a culture where each student is supported by caring adults as measured by an Employee, student, and parent culture climate survey.

Evaluation Data Sources: CK-12 Survey

Strategy 1 Details		Reviews		
Strategy 1: Implement PBIS & SEL activities, protocols, and goals to create a culture of motivation for employees and		Formative		Summative
students. Stanton will purchase any materials, supplies, and any other necessary items to achieve success of this goal.	Oct	Jan	Mar	June
Strategy's Expected Result/Impact: Decrease in disciplinary issues, positive student community, increase in self confidence, increase in staff morale.	45%	75%		
Staff Responsible for Monitoring: PBIS Committee (now CCCT).	45%	75%		
Title I:				
2.5, 2.6				
- TEA Priorities:				
Improve low-performing schools				
Funding Sources: - 199 General Fund - \$1,000				
Strategy 2 Details		Rev	iews	
Strategy 2: Implement check-in system for students to feel validated and cared for.		Formative		Summative
Strategy's Expected Result/Impact: Students will feel safe and cared for at Stanton.	Oct	Jan	Mar	June
Staff Responsible for Monitoring: All faculty and staff Title I: 2.6	30%	75%		

Strategy 3 Details		Reviews		
Strategy 3: Stanton will ensure the health, safety, and well being of all students and purchase any necessary supplies and		Formative		Summative
equipment to achieve this strategy.	Oct	Jan	Mar	June
Strategy's Expected Result/Impact: All students will be well and healthy. Staff Responsible for Monitoring: Nurse, admin, teachers, campus monitors, faculty, staff Title I: 2.6 Funding Sources: - 199 General Fund - 199.33.6399.141.99.100.141 - \$800	45%	75%		
No Progress Continue/Modify	X Discon	tinue		

Goal 1: WHOLE CHILD DEVELOPMENT Stanton Elementary School fosters learning environments for the whole child to thrive.

Performance Objective 2: By June 2024, Stanton Elementary will increase opportunities for PK-5 grade student participation in extra-curricular, co-curricular activities at all levels.

Evaluation Data Sources: Survey results

Strategy 1 Details	Reviews			
Strategy 1: Recruit teacher volunteers to sponsor clubs/extracurricular activities.	Formative			Summative
Strategy's Expected Result/Impact: To have additional volunteers support student activities	Oct	Jan	Mar	June
Title I: 2.5, 2.6 - TEA Priorities: Recruit, support, retain teachers and principals Prioritized Needs: L1 Whole Child (Culture & Climate) 1	50%	75%		

Strategy 2 Details		Rev	iews	
Strategy 2: Recruit students to join clubs/extracurricular activities.		Formative		Summative
Strategy's Expected Result/Impact: Increased extra curricular activities and student involvement in them.	Oct	Jan	Mar	June
Staff Responsible for Monitoring: all faculty and staff Title I: 2.5, 2.6 - TEA Priorities: Improve low-performing schools Prioritized Needs: L1 Whole Child (Culture & Climate) 1	50%	75%		
No Progress Continue/Modify	X Discon	tinue		

Goal 1: WHOLE CHILD DEVELOPMENT Stanton Elementary School fosters learning environments for the whole child to thrive.

Performance Objective 3: By June 2024, Stanton Elementary will create an integrated system of school supports, extended learning opportunities and community partnerships by increasing extended PK - 5 extended learning opportunities.

Evaluation Data Sources: District tracking tool

Strategy 1 Details		Reviews		
Strategy 1: Continue partnership with Parks & Recreation for after school program.		Formative		
Strategy's Expected Result/Impact: Partnership with Parks & Recreation will provide students with educational after school care.	Oct	Jan	Mar	June
Staff Responsible for Monitoring: admin	100%	100%	100%	
Prioritized Needs: L1 Whole Child (Culture & Climate) 1				
Strategy 2 Details		Rev	views	
Strategy 2: Increase opportunities for student activities by 1-3 new activities (ex: folklorico group)		Formative		Summative
Strategy's Expected Result/Impact: Additional and varied interest activities for students will increase student involvement in extra curricular activities.	Oct	Jan	Mar	June
involvement in extra curricular activities.	N/A	N/A		
Title I:				
2.6				
Prioritized Needs: L1 Whole Child (Culture & Climate) 1				

Start 2. Continue at a chimid Committee Vall Darlament for 5th and a control in						
Strategy 3: Continue partnership with Community Youth Development for 5th grade mentorship.		Formative		Summative		
Strategy's Expected Result/Impact: Lessons and SEL activities will help meet 5th grade student needs and improve	Oct	Jan	Mar	June		
citizenship and behavior.						
Title I:	100%	100%	100%			
2.5, 2.6						
- TEA Priorities:						
Improve low-performing schools						
Prioritized Needs: L1 Whole Child (Culture & Climate) 1						
Strategy 4 Details	Reviews					
Strategy 4: Secure partnership with military forces to create military partners in education and mentorship initiatives.		Formative		Summative		
Strategy's Expected Result/Impact: Increase student involvement in school activities, increased student community	Oct	Jan	Mar	June		
involvement and motivation.						
Staff Responsible for Monitoring: Social worker	100%	100%	100%			
Title I:						
2.5, 2.6						
Prioritized Needs: L1 Whole Child (Culture & Climate) 1						
No Progress Accomplished — Continue/Modify	X Discont	inue				
r		-				

Goal 1: WHOLE CHILD DEVELOPMENT Stanton Elementary School fosters learning environments for the whole child to thrive.

Performance Objective 4: By June 2024, Stanton ES will build mindsets, healthy habits, and skills that strengthen students' social, emotional and academic competence by ensuring Principal and academic support team PBIS/SEL fidelity walkthrough data meets all established percentages for schoolwide behavior expectations, classrooms procedures and instruction, and student and staff awareness in classrooms.

Strategy 1 Details		Rev	iews	
Strategy 1: Counselor core lessons will align with core values, district expectations, and campus needs. Stanton will		Formative		Summative
purchase any supplies, equipment, materials, and any other items necessary in achieving this goal.	Oct	Jan	Mar	June
Strategy's Expected Result/Impact: Students will build healthy habits and mindsets. Staff Responsible for Monitoring: Counselor, admin Title I: 2.5, 2.6 Funding Sources: - 199 General Fund - \$1,000	50%	75%		
No Progress Continue/Modify	X Discon	ntinue		

Goal 1: WHOLE CHILD DEVELOPMENT Stanton Elementary School fosters learning environments for the whole child to thrive.

Performance Objective 5: By June 2024, Stanton Elementary will implement meaningful, engaging practices that develop students' ability to manage and own their behavior as measured by Reduction of all ISS, OSS, Disciplinary Removal for all student groups by 10% from 60% to 50%.

Evaluation Data Sources: Discipline reports

Strategy 1 Details		Reviews		
Strategy 1: Monthly PBIS activities for students to participate in as a reward for desired behaviors and following our PBIS		Formative		Summative
core values. Stanton will purchase any supplies, equipment, materials, and any other items necessary in achieving this goal.	Oct	Jan	Mar	June
Strategy's Expected Result/Impact: Decrease in student disciplinary issues. Staff Responsible for Monitoring: PBIS team Title I: 2.6	50%	70%		
- TEA Priorities: Improve low-performing schools Prioritized Needs: L1 Whole Child (Culture & Climate) 1 Funding Sources: - 199 General Fund - \$1,000				

Strategy 2 Details		Rev	iews	
Strategy 2: Implement the use of student reflection forms for undesired behaviors and corrective feedback.		Formative		Summative
Strategy's Expected Result/Impact: Decrease undesired behaviors and create social & behavioral intrinsic awareness in students. Staff Responsible for Monitoring: PBIS Committee Title I: 2.5	Oct 50%	Jan 75%	Mar	June
Strategy 3 Details		Rev	iews	_
Strategy 3: PBIS Stallion of the month- one student per class is nominated by teacher for exemplifying Stanton's core	Formative			Summative
values throughout the month. Students are recognized and rewarded; Stanton will purchase any necessary supplies, materials, and necessary items to achieve this goal. Strategy's Expected Result/Impact: Motivating students to follow our core values and be good role models for their peers. Staff Responsible for Monitoring: PBIS Committee Title I: 2.6 Funding Sources: - 199 General Fund - \$1,000	Oct 50%	Jan 75%	Mar	June
No Progress Continue/Modify	X Discon	tinue	<u> </u>	

Goal 2: ACADEMIC EXCELLENCE Stanton Elementary empowers all learners to excel in current and future pursuits.

Performance Objective 1: By June 2024, Stanton Elementary implement and follow guaranteed and viable student-centered District curriculum as measured by Principal and academic support team curriculum fidelity walkthrough data meeting all established percentages for rigor, instructional model, and scope and sequence for reading language arts, math, science, and social studies instruction in 70% of all classrooms.

High Priority

Evaluation Data Sources: District developed instrument for walkthroughs

Strategy 1 Details		Reviews		
Strategy 1: Stanton will provide teachers professional development to support their implementation of new district		Formative		Summative
curriculum.	Oct	Jan	Mar	June
Strategy's Expected Result/Impact: Successful implementation of curriculum and increased student achievement. Title I: 2.4, 2.5, 2.6 - TEA Priorities: Recruit, support, retain teachers and principals, Build a foundation of reading and math, Improve low-performing schools Prioritized Needs: L2 Academic Excellence (Curriculum, Instruction, Assessment) 1 - L2 Academic Excellence (Student Achievement) 1, 2 - L5 Equity by Design (Demographics) 1 Funding Sources: Registration fees for professional development - 211 ESEA Title I Part A (Campus) - \$1,500	40%	70%		
No Progress Accomplished — Continue/Modify	X Discon	tinue		

Goal 2: ACADEMIC EXCELLENCE Stanton Elementary empowers all learners to excel in current and future pursuits.

Performance Objective 2: By June 2024, Stanton Elementary implement and follow guaranteed and viable student-centered District curriculum as measured by Principal and academic support team dual language fidelity walkthrough data meeting all established percentages for instructional model, classroom environment and instruction, and language acquisition in 70% of all classrooms with a dual language program.

Strategy 1 Details		Revi	iews	
Strategy 1: Stanton will provide teachers Dual Language professional development to support their implementation of new		Formative		Summative
district curriculum.	Oct	Jan	Mar	June
Strategy's Expected Result/Impact: Successful implementation of curriculum and increased Emergent Bilingual student achievement.	100	TEN		
Staff Responsible for Monitoring: Administration, Campus Teaching Coaches	40%	75%		
Title I:				
2.4, 2.5, 2.6				
- TEA Priorities:				
Recruit, support, retain teachers and principals, Build a foundation of reading and math, Improve low-performing schools				
Prioritized Needs: L2 Academic Excellence (Curriculum, Instruction, Assessment) 1 - L2 Academic Excellence (Student Achievement) 1 - L5 Equity by Design (Demographics) 1				

Strategy 2 Details				
Strategy 2: Stanton will provide planning days for teachers to internalize curriculum, analyze data, and lesson plan;		Formative		Summative
substitutes will be paid for by the campus.	Oct	Jan	Mar	June
Strategy's Expected Result/Impact: Successful implementation of curriculum and increased student achievement Staff Responsible for Monitoring: Admin, CTCs Title I: 2.4, 2.5, 2.6	30%	75%		
Prioritized Needs: L2 Academic Excellence (Curriculum, Instruction, Assessment) 1 - L2 Academic Excellence (Student Achievement) 1 - L5 Equity by Design (Demographics) 1				
Funding Sources: Substitutes for teacher planning - 211 ESEA Title I Part A (Campus) - \$1,000, Substitutes for teacher planning - 185 SCE (Campus) - \$9,600				
No Progress Continue/Modify	X Discon	tinue		•

Goal 2: ACADEMIC EXCELLENCE Stanton Elementary empowers all learners to excel in current and future pursuits.

Performance Objective 3: By June 2024, Stanton Elementary will Increase student achievement outcomes as measured by an increase in Domain 1 Student Achievement STAAR results from 35% to 41%.

High Priority

Strategy 1 Details		Revi	iews	
Strategy 1: Monitoring data sources and developing individualized action plans for student growth goals. Stanton will		Formative		Summative
purchase any materials, supplies, technology, and any other necessary items to achieve alignment for student academic success. Strategy's Expected Result/Impact: Increased student achievement Staff Responsible for Monitoring: Teachers, CTCs, Interventionists, Admin Title I: 2.4, 2.5, 2.6 - TEA Priorities: Build a foundation of reading and math Prioritized Needs: L2 Academic Excellence (Curriculum, Instruction, Assessment) 1 - L2 Academic Excellence (Student Achievement) 1, 2 - L5 Equity by Design (Demographics) 1 Funding Sources: - 185 SCE (Campus) - \$1,800, - 211 ESEA Title I Part A (Campus) - \$11,000, - 199 General Fund - \$3,200	Oct 20%	Jan 75%	Mar	June
Strategy 2 Details		Revi	iews	
Strategy 2: Provide more hands-on learning opportunities in Science across all grade levels and purchase any necessary		Formative		Summative
supplies, equipment, materials, technology, and other necessary items to assist in achieving success in this goal. Strategy's Expected Result/Impact: Vertically-aligned instruction in science and increased student achievement in	Oct	Jan	Mar	June
science. Staff Responsible for Monitoring: Teachers, CTCs, Admin	40%	75%		
Title I: 2.4, 2.5, 2.6 - TEA Priorities: Improve low-performing schools Prioritized Needs: L2 Academic Excellence (Student Achievement) 2 Funding Sources: - 185 SCE (Campus) - \$1,800, - 211 ESEA Title I Part A (Campus) - \$3,000, - 199 General Fund - \$1,000				

Strategy 3 Details		Rev	iews	
Strategy 3: Stanton will offer tutoring for students before and/or after school to increase student achievement and close		Formative		Summative
learning gaps.	Oct	Jan	Mar	June
Strategy's Expected Result/Impact: Increase in student achievement				
Staff Responsible for Monitoring: CTCs, Admin	10%	50%		
Title I:				
2.4, 2.5, 2.6				
- TEA Priorities:				
Build a foundation of reading and math, Improve low-performing schools				
Funding Sources: extra duty pay for teachers to tutor after school and before school - 211 ESEA Title I Part A (Campus) - \$23,000				
Strategy 4 Details	Reviews			
Strategy 4: Stanton will purchase necessary supplies, equipment, and furniture to create 21st century learning style	Formative			Summative
assrooms to create inviting instructional environment for students that nurtures a love of learning and is conducive to arning and student achievement.	Oct	Jan	Mar	June
Strategy's Expected Result/Impact: Students will be excited to come to school, engage in learning opportunities, and collaborate with peers and teacher in small groups/pods, thereby increasing student achievement. Staff Responsible for Monitoring: Admin, teachers, CTCs	N/A	50%		
Title I:				
2.4, 2.5, 2.6 - TEA Priorities:				
Recruit, support, retain teachers and principals, Improve low-performing schools				
Prioritized Needs: L2 Academic Excellence (Student Achievement) 1, 2 - L5 Equity by Design (Demographics) 1				
Funding Sources: Supplies, equipment, furniture to create 21st century learning style classrooms - 211 ESEA Title I Part A (Campus) - \$5,000				
No Progress Accomplished Continue/Modify	X Discor	l ntinue		

Goal 2: ACADEMIC EXCELLENCE Stanton Elementary empowers all learners to excel in current and future pursuits.

Performance Objective 4: By June 2024, Stanton Elementary will Increase student achievement outcomes as measured by the percent of 3rd grade students that score "Meets" Grade level or above on STAAR reading will increase from 35% to 40% with all student groups meeting board approved metrics. [HB3].

High Priority

HB3 Goal

Strategy 1 Details	Reviews			
Strategy 1: Monitoring data sources, including NWEA MAPS Growth, iReady, SIPPS, 9 week assessments, and teacher	Formative		Summative	
data to develop individualized action plans for student growth goals in reading. Stanton will purchase any supplies, equipment, materials, and any other items necessary in achieving this goal.	Oct	Jan	Mar	June
Strategy's Expected Result/Impact: Increase in student achievement in 3rd grade reading and filling the learning gaps. Staff Responsible for Monitoring: Teachers, CTCs, Reading Interventionist	40%	65%		
Title I: 2.4, 2.5, 2.6 - TEA Priorities: Build a foundation of reading and math, Improve low-performing schools Prioritized Needs: L2 Academic Excellence (Student Achievement) 1				
No Progress Accomplished — Continue/Modify	X Discon	tinue	•	

Goal 2: ACADEMIC EXCELLENCE Stanton Elementary empowers all learners to excel in current and future pursuits.

Performance Objective 5: By June 2024, Stanton Elementary will increase student achievement outcomes as measured by the percent of 3rd grade students that score "Meets" grade level or above on STAAR math will increase from 21% to 25% with all student groups meeting board approved metrics. [HB3]

High Priority

HB3 Goal

Strategy 1 Details				
Strategy 1: Monitoring data sources, including NWEA MAPS Growth, iReady, 9 week assessments, and teacher data to		Formative		Summative
develop individualized action plans for 3rd grade student growth goals in math. Stanton will purchase any supplies, equipment, materials, and any other items necessary in achieving this goal. Strategy's Expected Result/Impact: Increase in student achievement in 3rd grade math and filling the learning gaps. Staff Responsible for Monitoring: Teachers, CTCs, Math Interventionist Title I: 2.4, 2.5, 2.6 - TEA Priorities: Build a foundation of reading and math, Improve low-performing schools Prioritized Needs: L2 Academic Excellence (Student Achievement) 1	Oct 30%	Jan 75%	Mar	June
No Progress Continue/Modify	X Discon	tinue		

Goal 3: DESTINATION DISTRICT Stanton Elementary solidifies its position as El Paso's destination district.

Performance Objective 1: By June 2024, Stanton Elementary will stabilize enrollment by increasing the number of new students enrolling or transferring back to Stanton by 1% from 367 to 370.

Strategy 1 Details	Reviews			
Strategy 1: Welcoming open door policy that is safe and inviting for parents and students.		Formative		
Strategy's Expected Result/Impact: Increase in enrollment by at least 1%.	Oct	Jan	Mar	June
Staff Responsible for Monitoring: Faculty and staff Title I: 4.1, 4.2	60%	75%		
No Progress Accomplished — Continue/Modify	X Discor	ntinue		•

Goal 3: DESTINATION DISTRICT Stanton Elementary solidifies its position as El Paso's destination district.

Performance Objective 2: By June 2024, Stanton Elementary will attract and retain top talent by implementing an employee recruiting and retention plan

designed to increase filled positions on the first day of school from 91% to 93%.

Strategy 1 Details		Rev	iews		
Strategy 1: Ensuring that employees have all the tools, support, and training they need to be successful by implementing		Formative			
onboarding procedures.	Oct	Jan	Mar	June	
Strategy's Expected Result/Impact: Teachers will be supported and informed as they take on their new role. Staff Responsible for Monitoring: Admin and CTCs	60%	75%			
TEA Priorities: Recruit, support, retain teachers and principals					
Strategy 2 Details		Rev	iews	1	
Strategy 2: Provide ongoing targeted professional development based on campus and teacher needs.		Formative		Summative	
Strategy's Expected Result/Impact: Teachers will be equipped with the tools they need to be successful.	Oct	Jan	Mar	June	
Staff Responsible for Monitoring: Admin and CTCs TEA Priorities: Recruit, support, retain teachers and principals	30%	75%			
No Progress Accomplished — Continue/Modify	X Discon	tinue			

Goal 3: DESTINATION DISTRICT Stanton Elementary solidifies its position as El Paso's destination district.

Performance Objective 3: By June 2024, Stanton Elementary will expand the integration of 21st century learning and innovation skills by developing and implementing an instructional technology campus support plan.

Strategy 1 Details		Rev	iews	
Strategy 1: Provide professional development for faculty and staff upon Promethean installation.		Formative		Summative
Strategy's Expected Result/Impact: To improve delivery of Tier 1 instruction.	Oct	Jan	Mar	June
Staff Responsible for Monitoring: Faculty and staff	2004	5004		
Title I:	20%	60%		
2.4, 2.5 - TEA Priorities:				
Recruit, support, retain teachers and principals, Improve low-performing schools				
Strategy 2 Details		Rev	iews	•
Strategy 2: Implement campus wide student device tracking system for issuing and repairing.		Formative		Summative
Strategy's Expected Result/Impact: All students will have access to functioning updated devices.	Oct	Jan	Mar	June
Staff Responsible for Monitoring: Admin and CTCs Title I: 2.6	30%	60%		
No Progress Continue/Modify	X Discon	tinue		

Goal 4: CULTURE OF ACCOUNTABILITY Stanton Elementary cultivates a culture of transparency, care, and service.

Performance Objective 1: By June 2024, Stanton Elementary will foster a welcoming and safe environment where all students feel supported resulting in an increase student attendance rate from 95.64% to 96%.

Evaluation Data Sources: Cumulative attendance rate

Strategy 1 Details		Reviews			
Strategy 1: Provide resources to increase attendance and promote positive outcomes of student accountability for their part		Formative		Summative	
in attending consistently.	Oct	Jan	Mar	June	
Strategy's Expected Result/Impact: Increased attendance rates and decrease number of tardies Staff Responsible for Monitoring: Counselor and Social worker	50%	75%			
Title I: 2.5, 2.6					
- TEA Priorities: Improve low-performing schools					
Funding Sources: Supplies for PBIS/SEL workshop such as trinkets, pencils, snacks, etc 211 ESEA Title I Part A (Campus) - \$800, Supplies for PBIS/SEL workshop such as trinkets, pencils, snacks, etc 199 General Fund - \$800					
Strategy 2 Details					
Strategy 2: Students will redeem Stallion Bucks at the Hoofs Up Stallion Mart to increase attendance, decrease tardies and		Formative		Summative	
promote positive behavior. Stanton will purchase any supplies, materials, and items needed to achieve this goal.	Oct	Jan	Mar	June	
Strategy's Expected Result/Impact: Decrease absences, tardies and disciplinary occurrences. Staff Responsible for Monitoring: PBIS, Admin, and Faculty and Staff	50%	75%			
Title I: 2.5, 2.6 - TEA Priorities: Improve low-performing schools					
Funding Sources: - 211 ESEA Title I Part A (Campus) - \$400, items for Stallion Mart for student resources - 199 General Fund - \$1,000					
Strategy 3 Details		Rev	iews	'	
Strategy 3: Students without Reflection Forms will participate in PBIS monthly special events during PE time. Stanton will		Formative		Summative	
purchase any supplies, equipment, materials, and any other items necessary in achieving this goal. Strategy's Expected Result/Impact: Attend school every day and demonstrate core values.	Oct	Jan	Mar	June	
Staff Responsible for Monitoring: PBIS, Admin, and Faculty and Staff	50%	75%			
Title I: 2.6					
Funding Sources: - 199 General Fund - \$800, - 211 ESEA Title I Part A (Campus) - \$200					
No Progress Continue/Modify	X Discon	tinue	<u> </u>	1	

Goal 4: CULTURE OF ACCOUNTABILITY Stanton Elementary cultivates a culture of transparency, care, and service.

Performance Objective 2: By June 2024, Stanton Elementary will foster a welcoming and safe environment where all families and communities feel supported as well as increase the level of accountability by ensuring our campus offers all required community events.

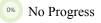
Strategy 1 Details		Rev	iews	
Strategy 1: Stanton will host family and community engagement opportunities throughout the year such as Open House,		Formative		Summative
Fall and Winter Festival. Stanton will purchase any supplies, equipment, materials, and any other items necessary in achieving this goal.	Oct	Jan	Mar	June
Strategy's Expected Result/Impact: Build relationships between the campus and the community.				
Staff Responsible for Monitoring: Admin, Faculty and staff	50%	70%		
Title I: 4.1, 4.2				
Funding Sources: - 199 General Fund - \$1,000				
Strategy 2 Details		iews		
Strategy 2: Stanton is providing Military Partnerships to build positive relationships and serve as role models for the			Summative	
students.	Oct	Jan	Mar	June
Strategy's Expected Result/Impact: Students will be provided with mentorship opportunities and one-on-one guidance.				
Staff Responsible for Monitoring: Admin and Social Worker	55%	75%		
Title I:				
2.6				
- TEA Priorities: Improve low-performing schools				
Strategy 3 Details		Rev	iews	
Strategy 3: Stanton will provide opportunities for parents/guardians to participate in social events which emphasize strong		Formative		Summative
community building such as Mom's and Dad's Classroom Visits, Coffee with the Principal, Food Pantry and Grade Level Socials. Stanton will purchase any supplies, equipment, materials, and any other items necessary in achieving this goal.	Oct	Jan	Mar	June
Strategy's Expected Result/Impact: Increase parent involvement.				
Staff Responsible for Monitoring: Admin, Social Worker, Counselor, PEL	50%	75%		
Title I: 4.1, 4.2				
4.1, 4.2 Funding Sources: - 199 General Fund - \$2,000				

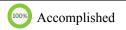
Strategy 4 Details		Rev	iews	
Strategy 4: Continue partnership with Community Youth Development for 5th grade.		Formative		Summative
Strategy's Expected Result/Impact: Foster positive youth development and build healthy families and communities.	Oct	Jan	Mar	June
Staff Responsible for Monitoring: Social Worker				
Title I:	50%	75%		
2.6				
- TEA Priorities:				
Improve low-performing schools				
Prioritized Needs: L1 Whole Child (Culture & Climate) 1				
Strategy 5 Details				
Strategy 5: Continue partnership with After School Program provided by El Paso Parks and Recreation.		Formative		Summative
Strategy's Expected Result/Impact: Provides affordable and reliable after school care for students.	Oct	Jan	Mar	June
Staff Responsible for Monitoring: Admin				
	100%	100%	100%	
Title I: 2.5				
Prioritized Needs: L1 Whole Child (Culture & Climate) 1				
No Progress Continue/Modify	X Discon	tinue		
Two i rogiess Tecomplished Continue/Wouldy	Discon	uc		

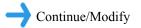
Goal 4: CULTURE OF ACCOUNTABILITY Stanton Elementary cultivates a culture of transparency, care, and service.

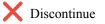
Performance Objective 3: By June 2024, Stanton Elementary will implement a two-way communication plan designed to increase the number and quality of opportunities to engage, inform, train, and gather input from family and community stakeholders as measured on Thought Exchange (3 times per year with 40% response rate) and Let's Talk Platform (customer satisfaction rating from 7.8 to 9 and response rate from 10.5 days to 3 days).

Strategy 1 Details	Reviews			
Strategy 1: Stanton will continue to use Class Dojo as our platform for two-way communication.	Formative			Summative
Strategy's Expected Result/Impact: Parent awareness of campus and district events.	Oct	Jan	Mar	June
Staff Responsible for Monitoring: Faculty and Staff	50%	75%		









Goal 5: EQUITY BY DESIGN Stanton Elementary champions a targeted approach to universal access and system equity.

Performance Objective 1: By June 2024, Stanton Elementary will foster equitable access to opportunities and eliminating barriers as measured by a reduction in the percentage of long-term Emergent Bilinguals Achieving Beg/Int on TELPAS Composite from 39% to 34% as well as reduce the number of Emergent Bilingual Achieving Beginning on TELPAS reading from 21% to 16%.

Evaluation Data Sources: TELPAS reports

Strategy 1 Details	Reviews			
Strategy 1: EB students will have multiple opportunities to practice listening, speaking and writing on the testing platform prior to TELPAS testing. Stanton will purchase any supplies, equipment, materials, and any other items necessary in achieving this goal.	Formative			Summative
	Oct	Jan	Mar	June
Strategy's Expected Result/Impact: EB students will be prepared and familiar with all components of TELPAS. Staff Responsible for Monitoring: Teachers, CTCs	25%	60%		
Title I: 2.4, 2.5, 2.6 - TEA Priorities: Improve low-performing schools Prioritized Needs: L5 Equity by Design (Demographics) 1 Funding Sources: - 185 SCE (Campus) - \$500, - 211 ESEA Title I Part A (Campus) - \$1,000, - 199 General Fund - \$500				

Strategy 2 Details	Reviews			
Strategy 2: Implement the DL model in the DL classes with fidelity by using visuals, scaffolds, and bridging. Stanton will purchase any materials, supplies, technology, and any other necessary items to achieve alignment for student academic success.	Formative			Summative
	Oct	Jan	Mar	June
Strategy's Expected Result/Impact: Increase acquisition of students' second language. Staff Responsible for Monitoring: Teachers and Admin	30%	55%		
Title I: 2.4, 2.5, 2.6 - TEA Priorities: Improve low-performing schools Prioritized Needs: L5 Equity by Design (Demographics) 1 Funding Sources: - 185 SCE (Campus) - \$500, - 211 ESEA Title I Part A (Campus) - \$1,000, - 199 General Fund - \$500				
No Progress Accomplished — Continue/Modify	X Discon	tinue		•